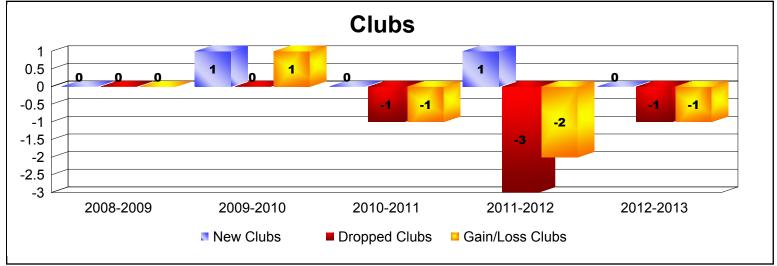
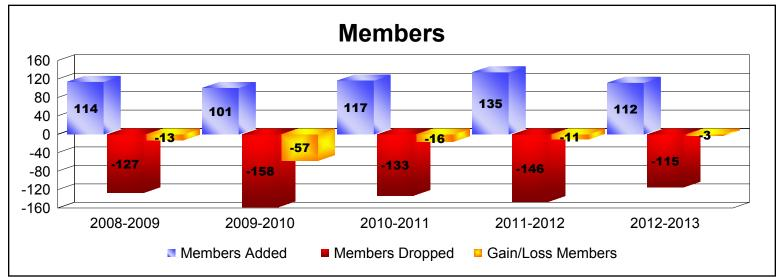
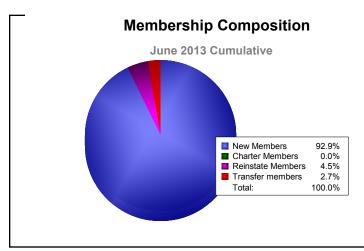
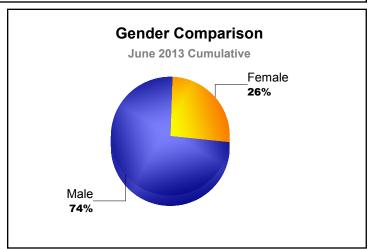
District 6 NE As of June 2013 Cumulative

Year	New Clubs	Dropped Clubs	Gain/ Loss Clubs	New Members	Charter Members	Reinstate Members	Transfer Members	Total Member Added	Total Members Dropped	Gain/ Loss Members
2008-2009	0	0	0	107	0	1	6	114	-127	-13
2009-2010	1	0	1	73	20	1	7	101	-158	-57
2010-2011	0	-1	-1	104	0	3	10	117	-133	-16
2011-2012	1	-3	-2	97	25	8	5	135	-146	-11
2012-2013	0	-1	-1	104	0	5	3	112	-115	-3
Average	0	-1	-1	97	9	4	6	116	-136	-20









MBR0065 Page 1 of 1 9/12/2013 11:21:17AM